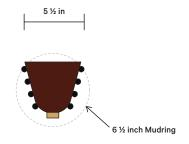


# Gemma Sconce, Mudring

FRONT VIEW

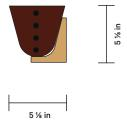


A collaboration between In Common With and artist Sophie Lou Jacobsen, the Flora Series pairs rich colors with romantic silhouettes. Its foundational techniques yield pieces that are innately irreplicable—so, like flowers, no two will ever be the same.

#### DETAILS

Materials	Glass, Brass
Bulbs Included	G9 / 120 V / 4.5 W / 450 lm / 2700 K Dimmable
Lead Time	12 Weeks
Dimmer	TRIAC
Max Wattage	10 W
Product Weight	5 Pounds
Certifications	CUL US DAMP

## SIDE VIEW



### NOTES

- This fixture is made of hand-blown glass and hand-patinated brass elements and may exhibit variability within the same piece. We do our best to maintain a consistent product but honor the handmade craftsmanship.
- 2. The dimensions may vary within one inch.
- This product has a mud ring for a trimless installation over a standard junction box. Please make note that a professional drywall finisher will be required. See installation instructions for more detail.

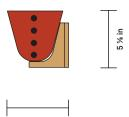
Last updated on September 15, 2022

# Gemma Sconce, Backplate

FRONT VIEW



SIDE VIEW



A collaboration between In Common With and artist Sophie Lou Jacobsen, the Flora Series pairs rich colors with romantic silhouettes. Its foundational techniques yield pieces that are innately irreplicable—so, like flowers, no two will ever be the same.

#### DETAILS

Materials	Glass, Brass
Bulbs Included	G9 / 120 V / 4.5 W / 450 lm / 2700 K Dimmable
Lead Time	12 Weeks
Dimmer	TRIAC
Max Wattage	10 W
Product Weight	5 Pounds
Certifications	CUL)US DAMP

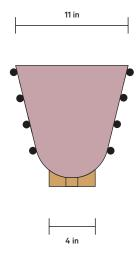
### NOTES

- This fixture is made of hand-blown glass and hand-patinated brass elements and may exhibit variability within the same piece. We do our best to maintain a consistent product but honor the handmade craftsmanship.
- 2. The dimensions may vary within one inch.
- The canopy is 4 inches square and will cover a standard junction box. We recommend notifying a professional drywall finisher of the tight tolerance for proper installation.

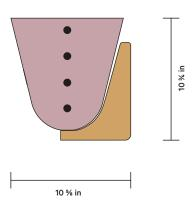
Last updated on September 15, 2022

# Gemma Sconce, Medium

FRONT VIEW



SIDE VIEW



A collaboration between In Common With and artist Sophie Lou Jacobsen, the Flora Series pairs rich colors with romantic silhouettes. Its foundational techniques yield pieces that are innately irreplicable—so, like flowers, no two will ever be the same.

#### DETAILS

Materials	Glass, Brass
Bulbs Included	G9 / 120 V / 7.0 W / 700 lm / 2700K Dimmable
Lead Time	12 Weeks
Dimmer	TRIAC
Max Wattage	10 W
Product Weight	16 Pounds
Certifications	CUL US DAMP

### NOTES

- This fixture is made of hand-blown glass and hand-patinated brass elements and may exhibit variability within the same piece. We do our best to maintain a consistent product but honor the handmade craftsmanship.
- 2. The dimensions may vary within one inch.
- The canopy is 4 inches wide and will cover a standard junction box. We
  recommend notifying a professional drywall finisher of the tight tolerance for
  proper installation.

Last updated on September 15, 2022

Product Data incommonwith.com